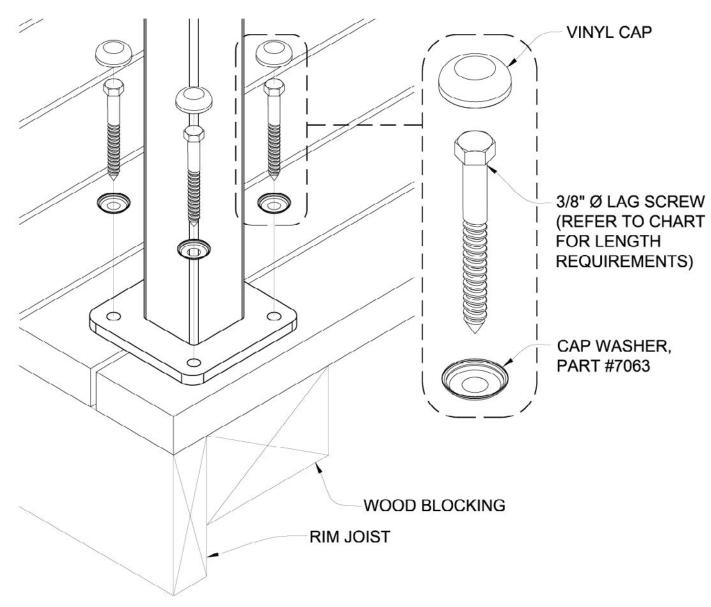


#### **DesignRail**<sup>®</sup>

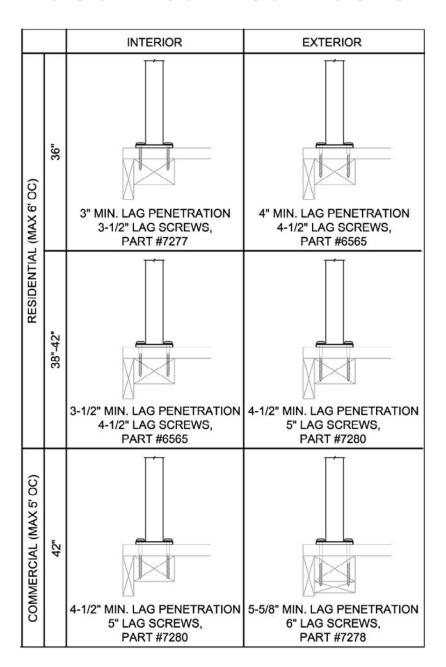
# **Base Mounted Posts**


For top mounting to deck, patio or stair tread surfaces - 5" square base plates come pre-attached. Posts can be mounted to wood, composite (with wood blocking), concrete, or steel. Optional base plate covers available.



### **DesignRail**<sup>®</sup>

## **Base Mounted Posts**





#### **NOTES**

- Minimum lag penetration dimension, refer to requirements for lag screw penetration into solid lumber. Lumber assumed to have minimum 0.43 specific gravity (i.e. HEM-FIR).
- Wood deck boards must be properly attached to the structure to account for a portion of the lag screw penetration requirement.
- If using composite material as decking, deck boards will not contribute to the penetration requirement. Lag screw length and blocking must be adjusted to account for additional length, as necessary.

















WITHOUT BASE PLATE COVER